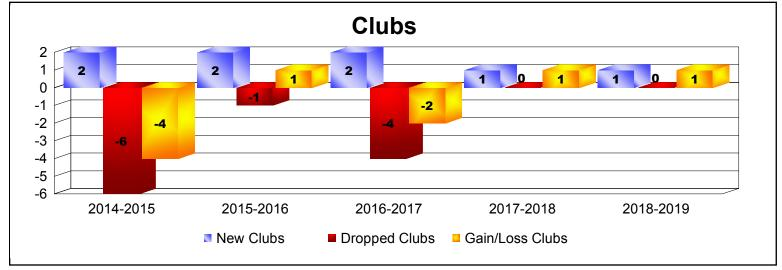
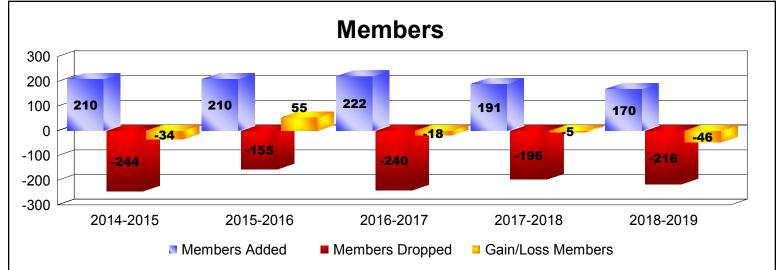
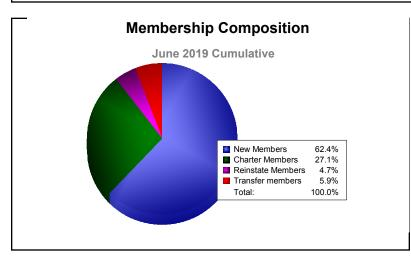
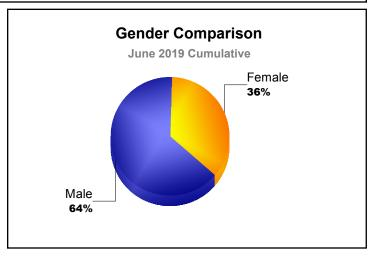
District 2 A3 As of June 2019 Cumulative

Year	New Clubs	Dropped Clubs	Gain/ Loss Clubs	New Members	Charter Members	Reinstate Members	Transfer Members	Total Member Added	Total Members Dropped	Gain/ Loss Members
2014-2015	2	-6	-4	126	77	1	6	210	-244	-34
2015-2016	2	-1	1	132	62	12	4	210	-155	55
2016-2017	2	-4	-2	146	58	7	11	222	-240	-18
2017-2018	1	0	1	144	32	8	7	191	-196	-5
2018-2019	1	0	1	106	46	8	10	170	-216	-46
Average	2	-2	-1	131	55	7	8	201	-210	-10









MBR0065 Page 1 of 1 10/3/2019 3:06:37PM